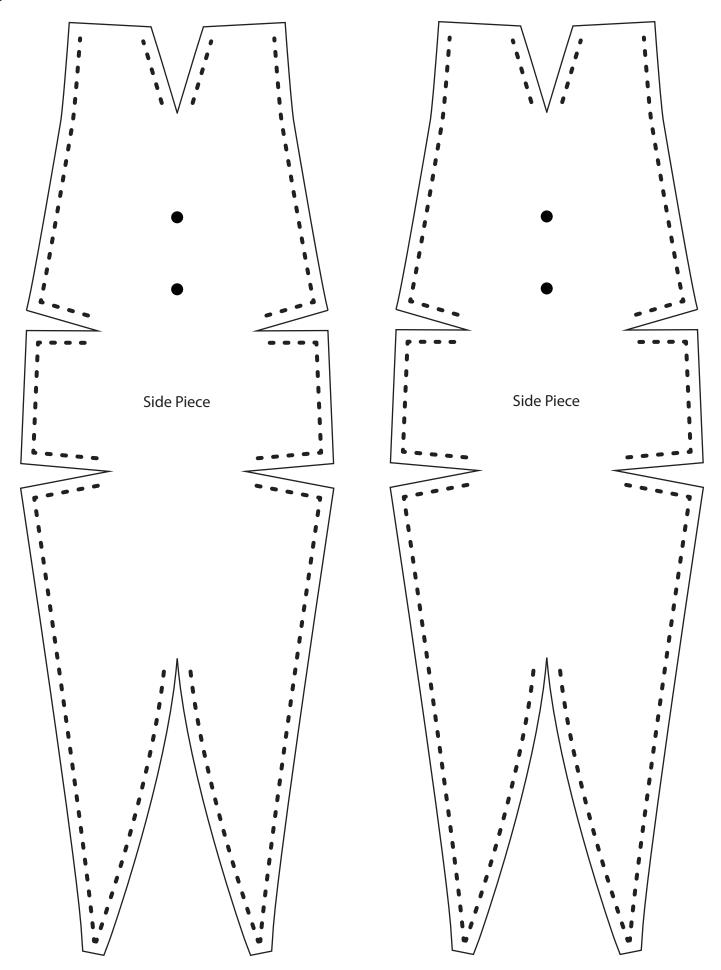
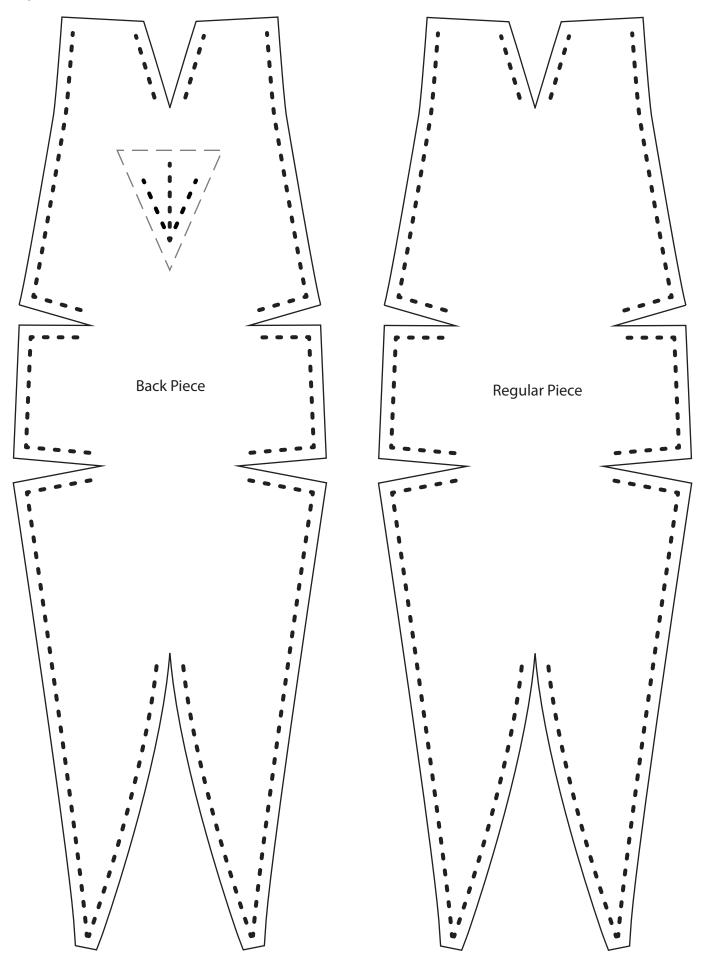
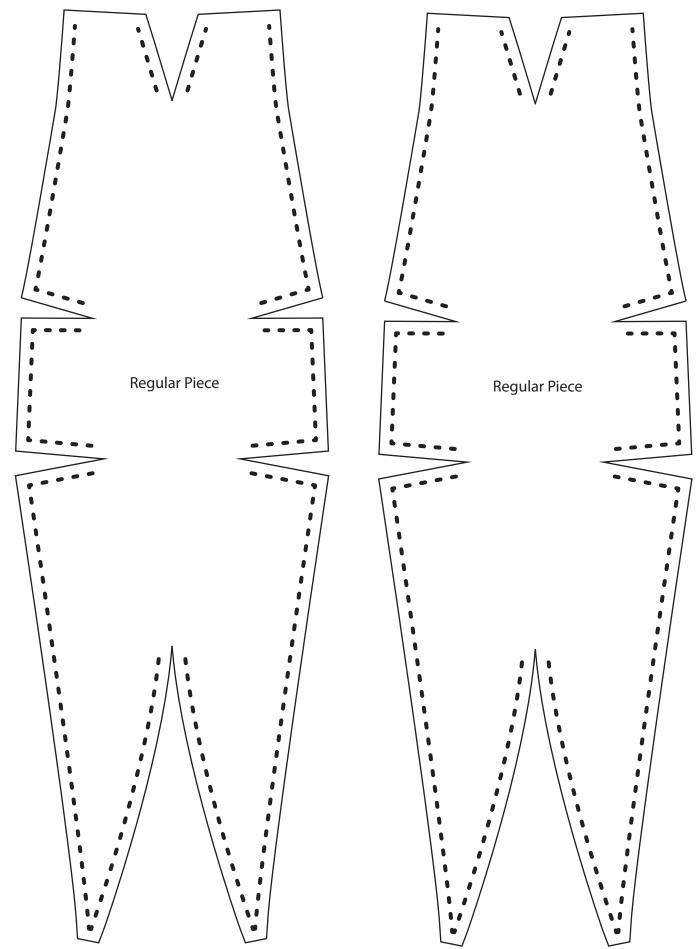
## **Pumpkin Bag** By Paintyee Instagram: Paintyee Instruction video on youtube under Paintyee Size reference Cut Stitch Align One Inch Materials needed for this project: - 8 oz leather for the pumpkin and straps - 5-6 oz leather for the stem, inner base piece and strap holders - 0.8 mm thread -.75 inch buckles, 2 - 10 rivets - .75inch magnetic snaps ( either hidden or regular) Middle Piece - .75 inch rectangle/D rings, 2 Belt loop Belt loop Belt loop Belt loop **Base Piece Base Piece** outer



For this pattern, do not sell, do not distribute, do not use for monetary gain, or commercial use.



For this pattern, do not sell, do not distribute, do not use for monetary gain, or commercial use.



For this pattern, do not sell, do not distribute, do not use for monetary gain, or commercial use.

For this pattern, do not sell, do not distribute, do not use for monetary gain, or commercial use.

For this pattern, do not sell, do not distribute, do not use for monetary gain, or commercial use.